

Oral Roberts University 2019 Post Graduate Survey

Statistics for Graduates from December 2018, May 2019, & August 2019

Prepared By:
Office of Career Services
Learning Resource Center – 3rd Floor
Suite 314



Table of Contents

Executive Summary	4
Graduate Level Employment	5
Undergraduate Level Employment	6



College of Education

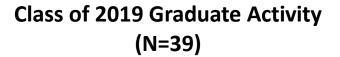
Statistics for Graduates from December 2018, May 2019, & August 2019

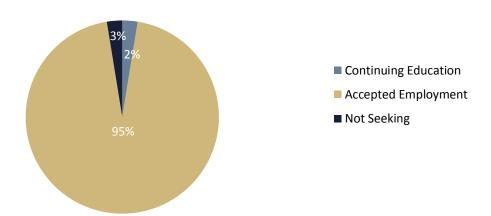
2018-2019 Post Graduate Survey



College of Education (2018-2019) Executive Summary

The 2019 graduating class included 44 students (6.29%) from the College of Education. ORU was able to collect information from 39 students, representing a knowledge rate of 88.6%. Of the 39 graduates, 1 or 2.6% were Attending Graduate School, 37 or 94.8% were Employed, 1 or 2.56% were Not Seeking Employment, and 0 or 0% were Seeking Full Time Employment. These figures have been further broken down by department in the following charts:





Of ORU's knowledge rate on the 39 graduates, 0% were still seeking employment, resulting in a 100% placement rate for the College of Education graduate and undergraduate students for 2017-2018. Of the 37 seeking employment, 100% were employed and 0% were still seeking employment six months after graduation.







(N=37)

GRADUATE LEVEL EMPLOYMENT

Educational Leadership

Nine Graduates with 77.78% Reporting *Of 7 Respondent(s)*

Of 7 Respondent(s) Seeking Employment





Hiring Employer(s): Mills Evaluation, Oral Roberts University, Tulsa Public Schools, Tulsa Tech, Scofield Christian Academy

Graduate School(s): N/A Average GPA: 3.80

Interdisciplinary Studies

Seven Graduates with 100% Reporting

Of 7 Respondent(s)

Of 7 Respondent(s) Seeking Employment





Hiring Employer(s): IMG Academy, Oral Roberts University, The Church at BattleCreek, Union Public Schools, University of Nebraska at Omaha, Victory Christian School

Graduate School(s): N/A Average GPA: 3.80

UNDERGRADUATE LEVEL EMPLOYMENT

ELEMENTARY EDUCATION AND SECONDARY MAJOR GRADUATES

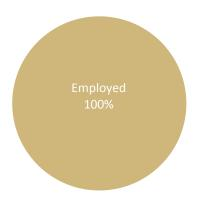
Art Education/K-12 Teaching

One Graduate, with 100% Reporting

Of 1 Respondent(s)



Of 1 Respondent(s) Seeking Employment



Hiring Employer(s): Middlebury Community Schools

Graduate School(s): N/A Average GPA: 3.41

Early Childhood

Four Graduates, with 100% Reporting

Of 4 Respondent(s)



Of 4 Respondent(s) Seeking Employment



Hiring Employer(s): Dove School of Discovery, DT Club, The Little Light House, Wendy's

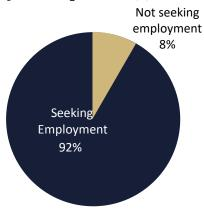
Average: GPA 3.58 Graduate School(s): N/A

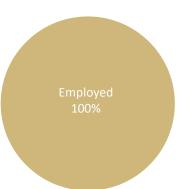
Elementary Education

Fourteen Graduates, with 85.71% Reporting

Of 12 Respondent(s)

Of 11 Respondent(s) Seeking Employment





Hiring Employer(s): Equitas Academy Charter Schools, Forte Junior High School, Fremont, Christian School Summer Enrichment, Jefferson Elementary, Leisure Park Elementary, Ochoa Elementary, Oral Roberts University, Suzuki Association of the Americas, The Assembly in Broken Arrow, Union Public Schools, Victory Christian School

Graduate School(s): N/A

English Education – Secondary Teaching

One Graduate, with 100% Reporting

Of 1 Respondent(s)

Of 1 Respondent(s) Seeking Employment

Average GPA: 3.36





Hiring Employer(s): Loft

Graduate School(s): N/A Average GPA: 3.27

English Language Teaching Global Classroom

Two Graduates with 100% Reporting

Of 2 Respondent(s)

Of 2 Respondent(s) Seeking Employment





Hiring Employer(s): AUnion Public Schools, Menaul School

Graduate School(s): N/A Average GPA: 3.59

Health/Physical Education

Two Graduates with 100% Reporting

Of 2 Respondent(s)

Of 2 Respondent(s) Seeking Employment





Hiring Employer(s): Monster Energy, Plesant Grove ISD, Union Public Schools

Graduate School(s): N/A Average GPA: 3.75

Music Education/K-12

Three Graduates with 100% Reporting

Of 3 Respondent(s)



Of 3 Respondent(s) Seeking Employment



Hiring Employer(s): Bixby Public Schools, Global Bridge, Union Public Schools

Graduate School(s): N/A

Average GPA: 3.51

Social Studies Education/Secondary Teaching

Three Graduates with 100% Reporting

Of 3 Respondent(s)



Of 3 Respondent(s) Seeking Employment



Hiring Employer(s): Bristow Public Schools, Union Public Schools, Victory Church

Average GPA: 3.83 Graduate School(s): N/A