

#### Oral Roberts University 2020 Post Graduate Survey

Statistics for Graduates from December 2019, May 2020, & August 2020

> Prepared By: Office of Career Services Learning Resource Center – 3<sup>rd</sup> Floor Suite 314

# hireORUgrads

#### **Table of Contents**

Executive Summary:	4
Statistical Breakdown, 2019 – 2020	
Employers Hiring 2019 – 2020 Graduates:	6
Early Childhood/Educational Leadership	7
ElementaryEducation/ELTG	
Interdisciplinary Studies/School Administration	9
Special Education/Mild Moderate Disabilities	10
Health/Physical Education/Math Education	11
Social Studies/Music Education	12
English Education/Art Educaton	13



#### **College of Education**

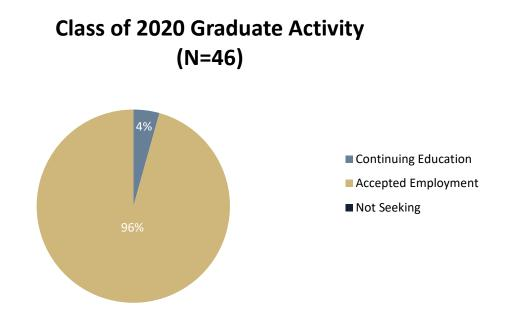
Statistics for Graduates from December 2019, May 2020, & August 2020

2019-2020 Post Graduate Survey



#### College of Education (2019-2020) Executive Summary

The 2020 graduating class included **46 students (5.79%)** from the College of Education. ORU was able to collect information from **46 students**, representing a knowledge rate of **100%**. Of the 46 graduates, **2 or 4.35%** were **Attending Graduate School**, **44 or 95.65%** were **Employed**, **0 or 0%** were **Not Seeking Employment**, and **0 or 0%** were **Seeking Full Time Employment**. These figures have been further broken down by department in the following charts:



Of ORU's knowledge rate on the 46 graduates, 0% were still seeking employment, resulting in a 100% career outcomes rate for the College of Education graduate and undergraduate students for 2019-2020. Of the 44 seeking employment, 100% were employed and 0% were still seeking employment six months after graduation.



#### College of Education – Statistical Breakdown, 2019-2020

	US Students	Percentage	International	Percentage	Total	Percentage
Knowledge Rate	37	100.00%	9	100.00%	46	100.00%
Not Reached	0	0.00%	0	0.00%	0	0.00%
Total Graduates	37	100.00%	9	100%	46	100%
			•			
Knowledge Rate Breakdown						
Seeking Employment	37	100.00%	7	77.78%	44	95.65%
Not Seeking Employment	0	0.00%	0	0.00%	0	0.00%
Furthering Education	0	0.00%	2	22.22%	2	4.35%
Seeking Employment Breakdown Employed	37	100.00%	7	100.00%	44	100.00%
	0	0.00%	0	0.00%	<b>44</b> 0	0.00%
Still Seeking	0	0.0070	0	0.0076	0	0.0070
Undergraduate Level Stude	nts US Students	Percentage	International	Percentage	Total	Percentage
Knowledge Rate	19	100.00%	3	100.00%	22	100.00%
Not Reached	0	0.00%	0	0.00%	0	0.00%
Total Graduates	19	100.00%	3	100%	22	100%
Knowledge Rate Breakdown						
Seeking Employment	19	100.00%	2	66.67%	21	95.45%
Not Seeking Employment	0	0.00%	0	0.00%	0	00.00%
Furthering Education	0	0.00%	1	33.33%	1	4.55%

Breakdown

Dieunaenn						
Employed	19	100.00%	2	100.00%	21	100.00%
Still Seeking	0	0.00%	0	0.00%	0	0.00%

#### Graduate Level Students:

	US Students	Percentage	International	Percentage	Total	Percentage
Knowledge Rate	18	100.00%	6	100.00%	24	100.00%
Not Reached	0	0.00%	0	0.00%	0	0.00%
Total Graduates	18	100.00%	6	100%	24	100%

Knowledge Rate Breakdown

Seeking Employment	18	100.00%	6	100.00%	24	100.00%
Not Seeking Employment	0	0.00%	0	0.00%	0	0.00%
Furthering Education	0	0.00%	0	0.00%	0	0.00%

#### Seeking Employment

Breakdown

Employed	18	100.00%	6	100.00%	24	100.00%
Still Seeking	0	0.00%	0	0.00%	0	0.00%

#### **Employers of the College of Education 2020 Graduates**

Ann Inc. Arbonne Bejing Fensiting Primary School Broken Arrow Public Schools Centennial High School DeSoto ISD DT Club East Central University EBC Childcare Center Francis Tuttle Technology Center Generation Two Hallsville East Elementary Harvest Hills Elementary School Iowa West Foundation Jenks Public Schools Kälbyskolan Langston University


Lee Faith School, and Faith Home Millennium High School Moore Public Schools Northwestern Oklahoma State University Oklahoma Baptist University Oral Roberts University Rainbowland Preschool Rogers State University St. Peters Classical School Tulsa Community College Tulsa Educare, Inc. **Tulsa Public Schools** Union Public School Wichita Public Schools YMCA of Greater Tulsa Youth At Heart

#### Graduate Schools Attended by Students from the College of Education

Northeastern State University Oral Roberts University

#### **Early Childhood Education**

Three Graduates, with a Knowledge Rate of 100%



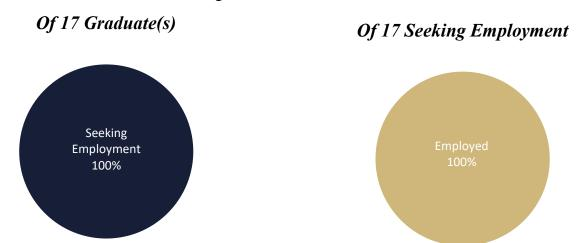
Hiring Employer(s): Broken Arrow Public Schools, Tulsa Public Schools

Graduate School(s): N/A
-------------------------

Average GPA: 3.48

#### **Educational Leadership**

Seventeen Graduates, with a Knowledge Rate of 100%

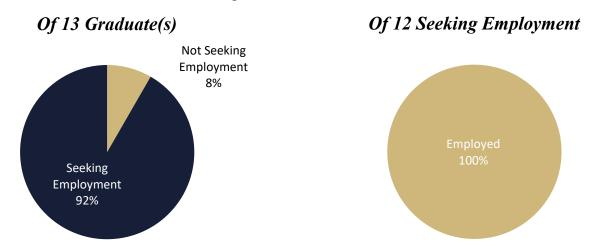


Hiring Employer(s): DeSoto ISD, East Central University, Francis Tuttle Technology Center, Generation Two, Iowa West Foundation, Jenks Public School, Langston, University, Lee Faith School, and Faith Home, Northwestern Oklahoma State University, Oklahoma Baptist University, Oral Roberts University, Rogers State University, Tulsa Community College, Tulsa Educare, Wichita Public Schools, YMCA of Greater Tulsa

Graduate School(s): N/A

#### **Elementary Education**

Thirteen Graduates, with a Knowledge Rate of 100%



Hiring Employer(s): Ann Inc., Arbonne, DT Club, Hallsville East Elementary, Harvest Hills Elementary, Jenks Public Schools, Kälbyskolan, Rainbowland Preschool, St. Peters Classical School, Union Public Schools

Graduate School(s): Northeastern State University

Average GPA: 3.55

#### English Language Teaching Global Classroom

Three Graduates, with a Knowledge Rate of 100%

**Of 3 Respondent(s)** 

Of 3 Respondent(s) Seeking Employment



Hiring Employer(s): EBC Childcare Center, Union Public Schools

Graduate School(s): N/A

#### **Interdisciplinary Studies**

Four Graduates, with a Knowledge Rate of 100%



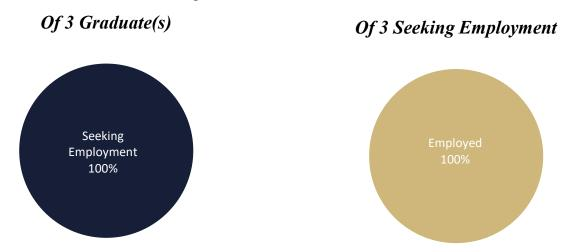
Hiring Employer(s): Centennial High School, Oral Roberts University, Youth at Heart

Graduate School(s): Oral Roberts University

Average GPA: 3.8

#### **School Administration**

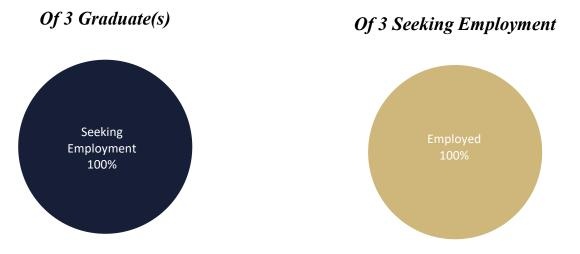
Three Graduates, with a Knowledge Rate of 100%



Hiring Employer(s): Bejing Fensiting Primary School, Millennium High School, Oral Roberts University

Graduate School(s): N/A

### **Special Education/Mild-Moderate Disability** Three Graduates, with a Knowledge Rate of 100%



Hiring Employer(s): Moore Public Schools, Union Public Schools

Graduate School(s): N/A

#### **Health/Physical Education**

One Graduate, with a Knowledge Rate of 100%

# Of 1 Graduate(s)

Hiring Employer(s): Jenks Public Schools

Graduate School(s): N/A

#### Math Education/Sec. Teaching

One Graduate, with a Knowledge Rate of 100%

**Of 1 Graduate(s)** 



Hiring Employer(s): Broken Arrow Public Schools

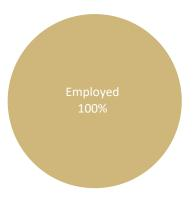
Graduate School(s): N/A

**Of 1 Seeking Employment** 



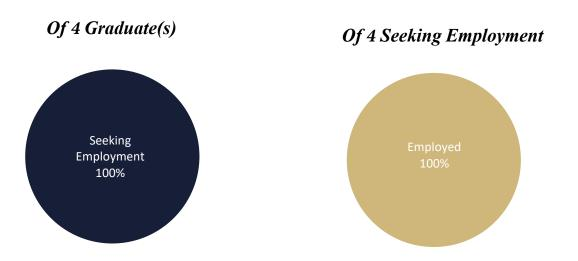
Average GPA: 2.97

**Of 1 Seeking Employment** 



#### **Social Studies Education**

Four Graduate, with a Knowledge Rate of 100%



Hiring Employer(s): Catoosa Public Schools, Ernest Childers Middle School, Memorial High School

Graduate School(s): N/A

Average GPA: 3.36

#### **Music Education/K-12**

Four Graduates, with a Knowledge Rate of 75%



Hiring Employer(s): Life Church

Graduate School(s): Oral Roberts University, Sight and Sound Conservatory Average GPA: 3.51

#### **English Education – Secondary Teaching**

Two Graduates, with a Knowledge Rate of 50%

## Of 1 Graduate(s) Seeking Employment 100%

#### **Of 1 Seeking Employment**

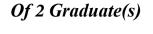


Hiring Employer(s): Bixby School District

Graduate School(s): N/A

#### Art Education/K-12 Teaching

Two Graduates, with a Knowledge Rate of 100%





Hiring Employer(s): Union Public Schools.

Graduate School(s): N/A

Average GPA: 3.70

**Of 2 Seeking Employment** 

