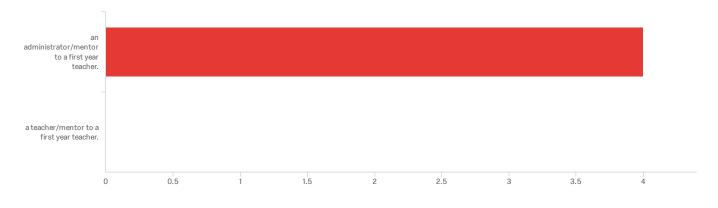
Default Report

OEQA Mentor/Administrator Survey 2019 June 13, 2019 10:25 PM CDT

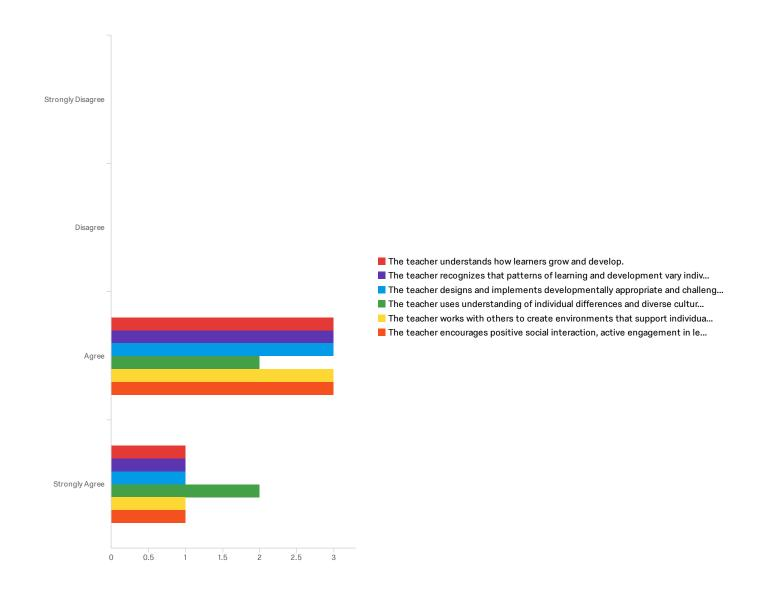
Q5 - The person completing this survey is:



#	Field	Choice Count
1	an administrator/mentor to a first year teacher.	100.00% 4
2	a teacher/mentor to a first year teacher.	0.00% 0

Showing rows 1 - 3 of 3

2. The Learner and Learning Please rate the extent to which you agree that each statement is true of [ExternalDataReference].



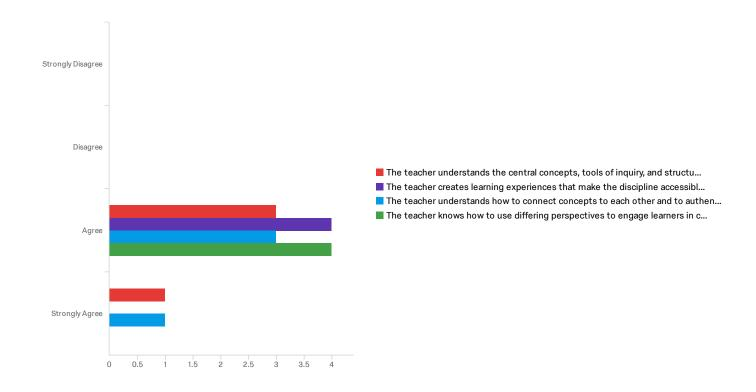
#	Field	Strongly Disagree	Disagree	Agree	Strongly Agree	Total
1	The teacher understands how learners grow and develop.	0.00% 0	0.00% 0	75.00% 3	25.00% 1	4
2	The teacher recognizes that patterns of learning and development vary individually within and across the cognitive, linguistic, social, emotional, and physical areas.	0.00% 0	0.00% 0	75.00% 3	25.00% 1	4
3	The teacher designs and implements developmentally appropriate and challenging learning experiences.	0.00% 0	0.00% 0	75.00% 3	25.00% 1	4
4	The teacher uses understanding of individual differences and diverse cultures and communities to ensure inclusive learning environments that enable each learner to meet high standards.	0.00% 0	0.00% 0	50.00% 2	50.00% 2	4

#	Field	Strongly Disagree	Disagree	Agree	Strongly Agree	Total
5	The teacher works with others to create environments that support individual and collaborative learning.	0.00% 0	0.00% 0	75.00% 3	25.00% 1	4
6	The teacher encourages positive social interaction, active engagement in learning, and self-motivation.	0.00% 0	0.00% 0	75.00% 3	25.00% 1	4

Showing rows 1 - 6 of 6

3. Content Please rate the extent to which you agree that each statement is true of

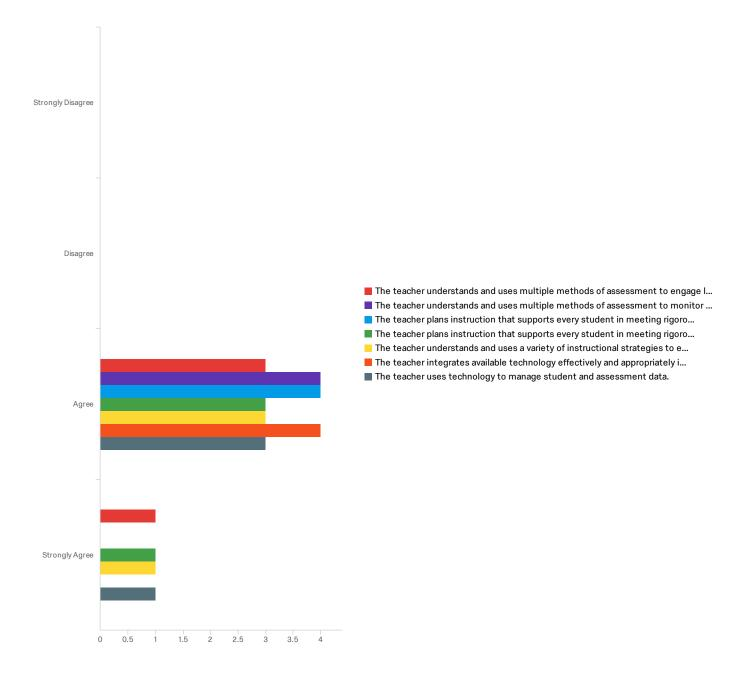
[ExternalDataReference].



#	Field	Strongly Disagree	Disagree	Agree	Strongly Agree	Total
1	The teacher understands the central concepts, tools of inquiry, and structures of the discipline(s) he or she teaches.	0.00% 0	0.00% 0	75.00% 3	25.00% 1	4
2	The teacher creates learning experiences that make the discipline accessible and meaningful for learners to assure mastery of the content.	0.00% 0	0.00% 0	100.00% 4	0.00% 0	4
3	The teacher understands how to connect concepts to each other and to authentic local and global issues.	0.00% 0	0.00% 0	75.00% 3	25.00% 1	4
4	The teacher knows how to use differing perspectives to engage learners in critical thinking, creativity, and collaborative problem solving.	0.00% 0	0.00% 0	100.00% 4	0.00% 0	4

Showing rows 1 - 4 of 4

4. Instructional Practice Please rate the extent to which you agree that each statement is true of [ExternalDataReference].

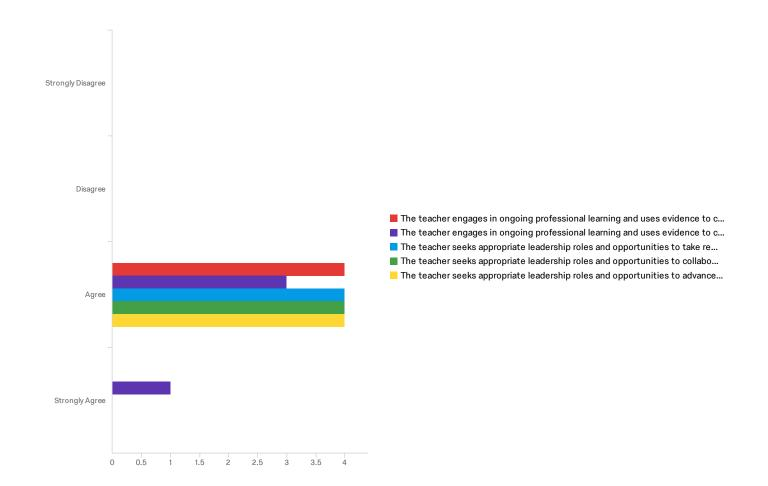


#	Field	Strongly Disagree	Disagree	Agree	Strongly Agree	Total
1	The teacher understands and uses multiple methods of assessment to engage learners in their own growth and guide learners' decision making.	0.00% 0	0.00% 0	75.00% 3	25.00% 1	4
2	The teacher understands and uses multiple methods of assessment to monitor learner progress and to guide his/her decision making.	0.00% 0	0.00% 0	100.00% 4	0.00% 0	4

#	Field	Strongly Disagree	Disagree	Agree	Strongly Agree	Total
3	The teacher plans instruction that supports every student in meeting rigorous learning goals by drawing upon knowledge of content areas, curriculum, cross-disciplinary skills, and pedagogy.	0.00% 0	0.00% 0	100.00% 4	0.00% 0	4
4	The teacher plans instruction that supports every student in meeting rigorous learning goals by drawing upon knowledge of learners and the community context.	0.00% 0	0.00% 0	75.00% 3	25.00% 1	4
5	The teacher understands and uses a variety of instructional strategies to encourage learners to develop deep understanding of content areas and their connections, and to build skills to apply knowledge in meaningful ways.	0.00% 0	0.00% 0	75.00% 3	25.00% 1	4
6	The teacher integrates available technology effectively and appropriately into instruction.	0.00% 0	0.00% 0	100.00% 4	0.00% 0	4
7	The teacher uses technology to manage student and assessment data.	0.00% 0	0.00% 0	75.00% 3	25.00% 1	4

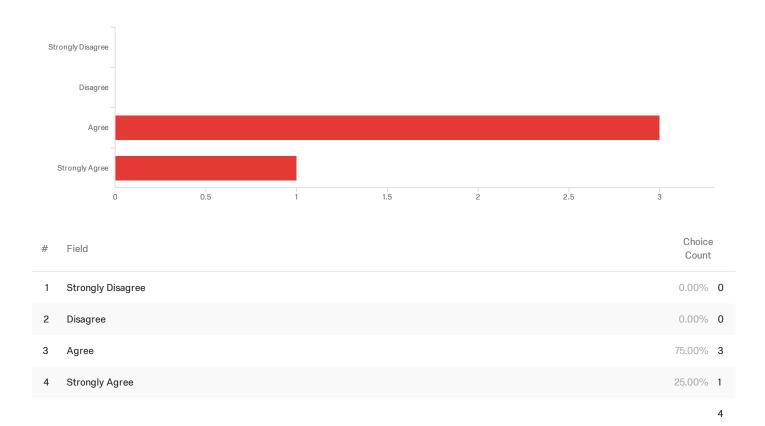
Showing rows 1 - 7 of 7

5. Professional Responsibility Please rate the extent to which you agree that each statement is true of [ExternalDataReference].



#	Field	Strongly Disagree	Disagree	Agree	Strongly Agree	Total
1	The teacher engages in ongoing professional learning and uses evidence to continually evaluate his/her practice, particularly the effects of his/her choices and actions on others (learners, families, other professionals, and the community).	0.00% 0	0.00% 0	100.00% 4	0.00% 0	4
2	The teacher engages in ongoing professional learning and uses evidence to continually adapt practice to meet the needs of each learner.	0.00% 0	0.00% 0	75.00% 3	25.00% 1	4
3	The teacher seeks appropriate leadership roles and opportunities to take responsibility for student learning.	0.00% 0	0.00% 0	100.00% 4	0.00% 0	4
4	The teacher seeks appropriate leadership roles and opportunities to collaborate with learners, families, colleagues, other school professionals, and community members to ensure learner growth.	0.00% 0	0.00% 0	100.00% 4	0.00% 0	4
5	The teacher seeks appropriate leadership roles and opportunities to advance the profession.	0.00% 0	0.00% 0	100.00% 4	0.00% 0	4

6. Overall, [ExternalDataReference]'s preparation/route to certification effectively prepared him/her to have a positive impact on P12 student learning and development.



Showing rows 1 - 5 of 5

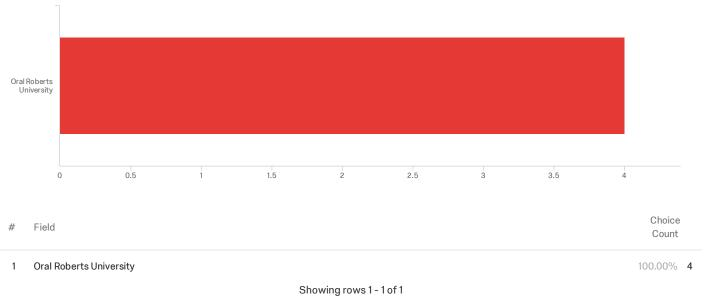
7. Considering [ExternalDataReference]'s preparation in light of the needs of your scho	ol,
what are your recommendations for strengthening the teacher's preparation?	

Considering [ExternalDataReference]'s preparation, what are your recommenda...

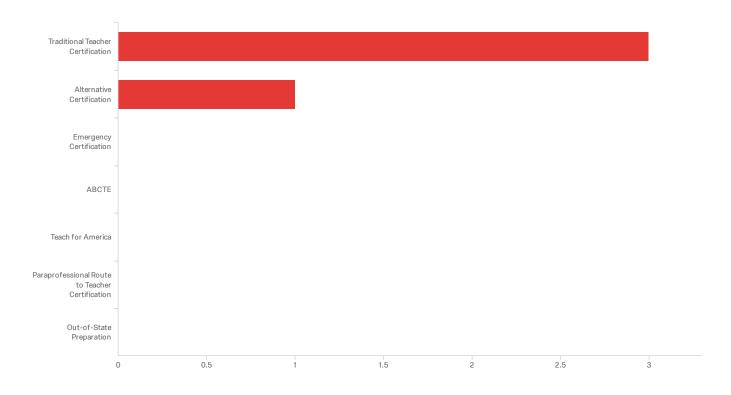
She is already a good teacher. I do think her life experiences have helped her with this.

She has been working on strengthening her content knowledge and instructional modeling as the year progresses. She is a 1st year teacher so many areas need support however she is doing great. She needs time to practice and improve.

8. [ExternalDataReference] received his/her degree at which of the following institutions? If the teacher has an alternative or emergency certificate, please select Oklahoma State Department of Education.



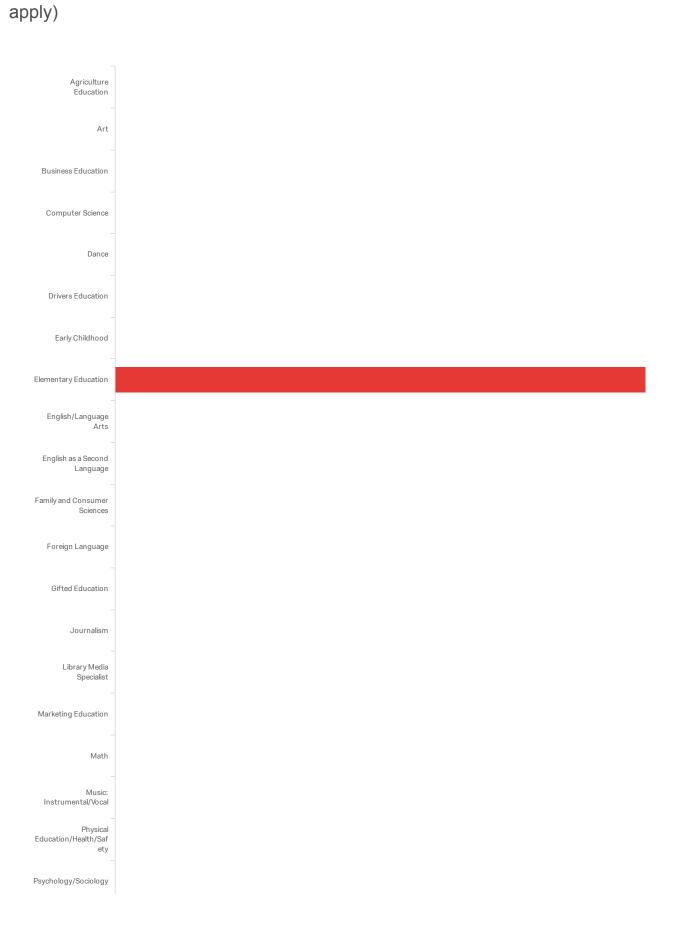
9. [ExternalDataReference] received his/her license via:

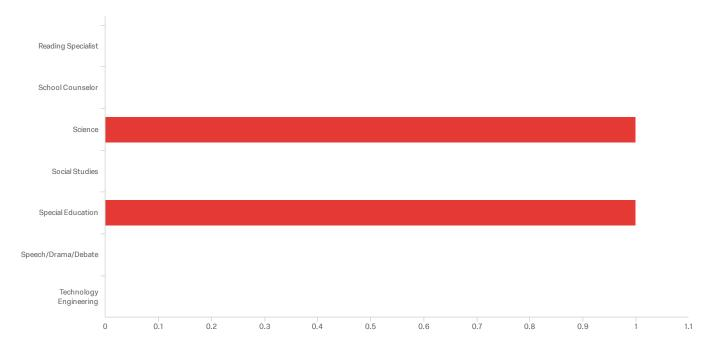


#	Field	Choice Count	
1	Traditional Teacher Certification	75.00%	3
2	Alternative Certification	25.00%	1
3	Emergency Certification	0.00%	0
4	ABCTE	0.00%	0
5	Teach for America	0.00%	0
6	Paraprofessional Route to Teacher Certification	0.00%	0
7	Out-of-State Preparation	0.00%	0
			4

Showing rows 1 - 8 of 8

10. In what area was [ExternalDataReference] initially certified? (Please check all that



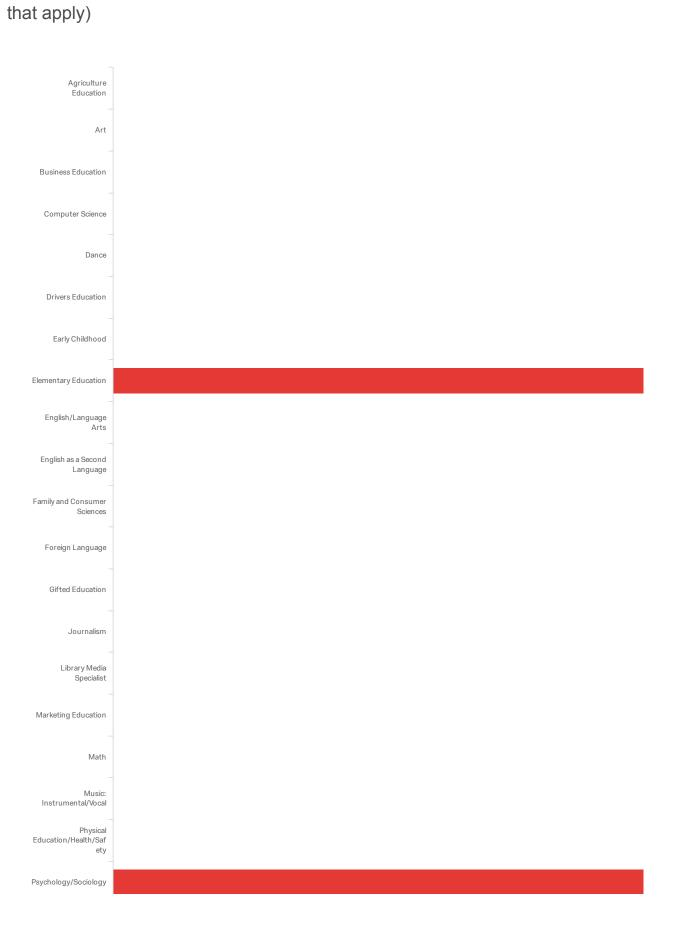


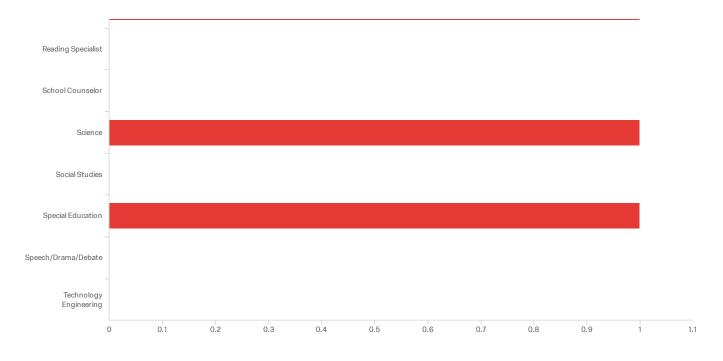
#	Field	Choice Count	
1	Agriculture Education	0.00%	0
2	Art	0.00%	0
3	Business Education	0.00%	0
4	Computer Science	0.00%	0
5	Dance	0.00%	0
6	Drivers Education	0.00%	0
7	Early Childhood	0.00%	0
8	Elementary Education	33.33%	1
9	English/Language Arts	0.00%	0
10	English as a Second Language	0.00%	0
11	Family and Consumer Sciences	0.00%	0
12	Foreign Language	0.00%	0
13	Gifted Education	0.00%	0
14	Journalism	0.00%	0
15	Library Media Specialist	0.00%	0
16	Marketing Education	0.00%	0
17	Math	0.00%	0
18	Music: Instrumental/Vocal	0.00%	0

#	Field	Choice Count
19	Physical Education/Health/Safety	0.00% 0
20	Psychology/Sociology	0.00% 0
21	Reading Specialist	0.00% 0
22	School Counselor	0.00% 0
23	Science	33.33% 1
24	Social Studies	0.00% 0
25	Special Education	33.33% 1
26	Speech/Drama/Debate	0.00% 0
27	Technology Engineering	0.00% 0
		3

Showing rows 1 - 28 of 28

11. What is [ExternalDataReference]'s primary teaching assignment? (Please check all





#	Field	Choice Count	
1	Agriculture Education	0.00%	0
2	Art	0.00%	0
3	Business Education	0.00%	0
4	Computer Science	0.00%	0
5	Dance	0.00%	0
6	Drivers Education	0.00%	0
7	Early Childhood	0.00%	0
8	Elementary Education	25.00%	1
9	English/Language Arts	0.00%	0
10	English as a Second Language	0.00%	0
11	Family and Consumer Sciences	0.00%	0
12	Foreign Language	0.00%	0
13	Gifted Education	0.00%	0
14	Journalism	0.00%	0
15	Library Media Specialist	0.00%	0
16	Marketing Education	0.00%	0
17	Math	0.00%	0
18	Music: Instrumental/Vocal	0.00%	0

#	Field	Choice Count
19	Physical Education/Health/Safety	0.00% 0
20	Psychology/Sociology	25.00% 1
21	Reading Specialist	0.00% 0
22	School Counselor	0.00% 0
23	Science	25.00% 1
24	Social Studies	0.00% 0
25	Special Education	25.00% 1
26	Speech/Drama/Debate	0.00% 0
27	Technology Engineering	0.00% 0
		4

Showing rows 1 - 28 of 28

End of Report